

Variations in fatty acid methyl ester contents and composition in oil seeds *Gundelia tournefortii* L. (Asteraceae)

Abstract

Fatty acid methyl ester (FAME) extracts of *Gundelia tournefortii* L. (Asteraceae) belonging to the family Asteraceae, were prepared and their composition was analyzed by GC-MS. Among the fatty acids analyzed, the relative percentage of Linoleic acid methyl ester was high in oil seeds of *G. tournefortii* (43.98%). The other extracts showed higher percentage Oleic acid methyl ester (28.29%), Palmitic acid methyl ester (13.42%) and 8-Octadecenoic acid methyl ester (6.89%).

Keywords: *gundelia tournefortii*, *asteraceae*, fatty acid esters, linoleic acid

Volume 6 Issue 6 - 2017

Sahar AA Malik Al-Saadi,¹Karzan Omer Qader,²Tariq Omer Hassan³

¹College of Science, Department of Biology, Basrah University, Iraq

²College of Science, Department of Biology, Sulaimani University, Iraq

³Bakrajo Technical Institute, Sulaimani, Iraq

Correspondence: Sahar AA Malik Al-Saadi, College of Science, Department of Biology, Basrah University, Iraq, Email: saharmaalik2010@gmail.com, karzanqader2016@gmail.com

Received: February 22, 2017 | **Published:** April 04, 2017

Introduction

Gundelia tournefortii L., is a medicinal plant belongs to the Asteraceae (Compositae) family, which grown in the Asian temperate zones of Western Asia¹ it is found in the semi-desert areas of Lebanon, Egypt, Syria, Palestine, Jordan, Iraq, Iran, Azerbaijan, Turkmenistan, Armenia, and Turkey.^{2,3} *Gundelia tournefortii* is common name of tumbleweed, akub (kuub or aquub) and kanger in English, Arabic and Kurdish respectively.⁴ One species of *Gundelia* recorded in flora of Iranica *Gundelia tournefortii*,⁵ as well as in flora of Turkey only *G. tournefortii* recorded, but his flowers are giving different color as "green, yellow, white, maroon or red", it was glabrous or arachnoid.⁶ While in Armenia *G. rosea* is given as a synonym of *G. tournefortii*.⁷ But recently two new taxa well defined localities of *Gundelia* namely *G. aragatsi* and *G. aragatsi*.⁸ The plant is grown well in different localities, It is not able to grow in shade, but prefers sandy and loamy or acid, neutral and alkaline, drained and moist soils.⁹

In Current decade, many researchers have studies *Gundelia tournefortii* L. especially chemical components and pharmacological properties such as.^{4,10-18} All parts of *G. tournefortii* are used in medicinal plant for 2000 years, it is traditionally used for treatment of liver diseases, chest pain, diabetes, angina pectoris, vitiligo, stroke, gastric ailments, hypoglycemic, Laxative, sedative, diarrhea and bronchitis, skin diseases, pain, diarrhea, respiratory diseases, digestive disorders, high blood pressure and cancer.^{4,19-22} The Compounds found in *Gundelia* may be proved to have several pharmacological effects, it is reported to have anti-parasite antibacterial, anti-inflammatory, hepatoprotective, antioxidant, antiseptic and emetic effects and hypolipemic activities blood purifier.^{2,15,20} The stems and leaves of *Gundelia tournefortii* are used as food ingredients in soups and salads.²³

In several of studies chemical compositions were identified and the amount of the yields specially oils or volatile oil studied by

Jamshidzadeh *et al.*²⁴ and reported that the major components of the of *G. tournefortii* was α -terpinyl acetate (36.21%), methyl eugenol (12.57%), eugenol (6.7%), β -Caryophellene (5.94%), and zingiberene (5.84%). Fatty acids were varied between the part of plant, flower bud contains linoleic (57.8%), oleic (28.5%), palmitic (8.1%), stearic, vacsenic and arachidic acids. Abdul *et al.* (2012) reported that the fatty acid composition of the seed oil of *Gundelia* L. contain myristic, palmitic, palmitolic, heptadecanoic, stearic, oleic, linoleic, and linolenic. high level of seed's oil recorded in oleic and linoleic acids contents of oil were 27.99% and 54.59%, respectively.²⁵ The total content of vitamin E was 51.9mg/100g.¹² Caffeic acid and caffeic acid derivatives, neochlorogenic acid, cryptochlorogenic acid, and chlorogenic acid isolated by Matthaus.⁴ While Farhang *et al.*,²² relived that major components were palmitic acid (12.48%), lauric acid (10.59%), alpha ionene (6.68%), myristic acid (4.45%), 1-hexadecanol, 2-methyl (3.61%), phytol (3.6%), and beta turmerone (3.4%). *Gundelia tournefortii* contains sterol; it was 3.7666g/kg which included β -sitosterol (51.76%), stigmasterol (18.52%), 5-avenasterol (9.82%), campesterol (6.02%), 7-stigmastenol (3.68%) and 7-avenasterol (2.63%). From aerial parts, isolated scopoletin, isoscapoletin, esculin, and a mixture of β -sitosterol and stigmasterol components.³

Materials and methods

Plant material

Gundelia tournefortii L. seeds were collected from North region of Iraq and dried in a standard situation without light. For extraction 150g of the powdered leaf material was taken. The powdered material was transferred into 250ml quick fit flask and extracted in the soxhlet extractor for 48hours by using organic solvents hexane 500ml. The extracts were filtered over Whatman No. 1 filter paper, and the filtrates were concentrated under reduced pressure to pasty mass for further studies.

Gas chromatography-MS analysis

GC-MS analysis

GC-MS analysis was performed in University of Basrah, College of Agriculture, Iraq. GC-MS analysis was performed by using Shimadzu GC-QP 2010 Ultra gas chromatograph, The GC oven temperature was programmed from 40°C to 280 °C at a rate of 15°C/min. Helium was used as carrier gas; inlet pressure was 96.1 kPa; linear velocity was

47.2cm/sec. Column flow was 1.71 mL/min, Injector temperature: 280°C; injection mode: split. MS scan conditions: source temperature, 200°C; interface temperature, 280°C; Detector Gain, 0.69 kV +0.10 kV; Scan speed, 1666. Start 50m/z, End 800m/z. The components of the *Gundelia tournefortii* fatty oil were identified by comparing the spectra with those of known compounds stored in the NIST library (2005) (Figure 1-10).




Figure 1 Chromatogram of fatty acid of *Gundelia tournefortii* L. seeds.

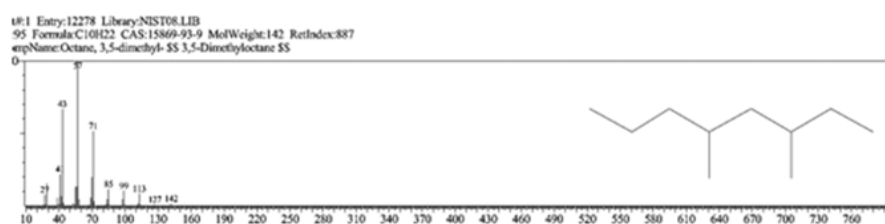


Figure 2 A typical gas chromatogram of the Octane,3,5-dimethyl.



Figure 3 A typical gas chromatogram of the Dodecane.




Figure 4 A typical gas chromatogram of the Hexadecanoic acid, methyl ester (Palmitic acid methyl ester).

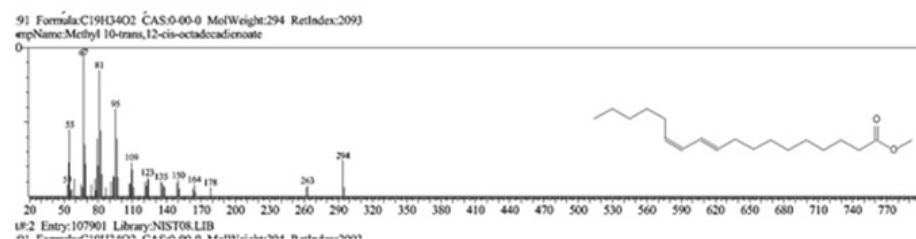


Figure 5 A typical gas chromatogram of the Methyl 10- trans,12-cis-octadecadienoate.




Figure 6 A typical gas chromatogram of the Oleic acid, methyl ester(or Emery oleic acid ester).

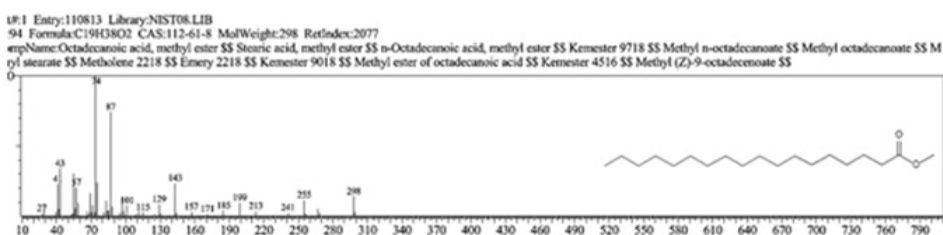


Figure 7 A typical gas chromatogram of the 8- Octadecanoic acid(Z)-methyl ester(or Stearic acid ester).



Figure 8 A typical gas chromatogram of the Tridecanal.

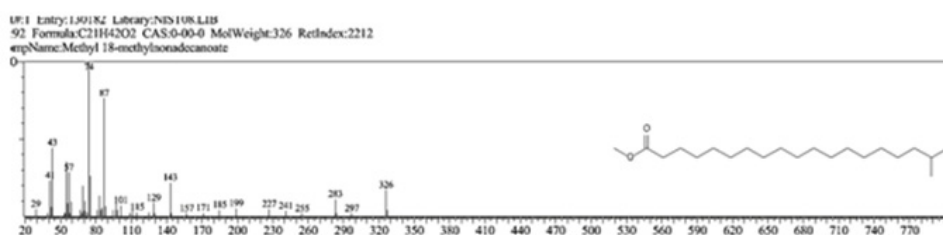


Figure 9 A typical gas chromatogram of the Methyl 18-methylnonadecanoate.




Figure 10 A typical gas chromatogram of the 1,2-Benzendicarboxylic acid, diisooctyl ester.

Results and discussion

The GC-MS analysis of *Gundelia tournefortii* seed extract revealed the presence of 10 compounds (phytochemical constituents) (Figure 1) (Table 1) that could contribute to the medicinal property of the plant. The identification of the phytochemical compounds was confirmed based on the peak area, molecular formula and retention time. The active principles with their retention time (RT), molecular formula and peak area in percentage are presented in Table 1.

Most of the chemical components identification of *Gundelia tournefortii* L. seeds represented fatty acid methyl ester, four components represented major contents in oil, the percentage of higher fatty acid were Linoleic acid methyl ester 43.98%, Oleic acid methyl ester or (Emery oleic acid ester) were 28.29% and then Hexadecanoic acid methyl ester was 13.42%. The components such as 9,12,15-Octadecatrienoic acid methyl ester (Table 1). Our results agree with^{24,25} but not agree with²² The Phytochemical found in *Gundelia tournefortii* important as anti-inflammatory, hypocholesterolemic, cancer preventive, hepatoprotective, nematocidal insectifuge, antihistaminic antieczemic, antiacne, antiandrogenic, antiarthritic, anticoronary and insectifuge properties. Previously, 9(Z),12(Z),15(Z)-octadecatrienoic acid, methyl ester, also known as α -linolenic acid

methyl ester known to inhibit proliferation of ER-positive and ER-negative breast cancer cells (Banua and Nagarajanb).

The plant *Gundelia tournefortii* rich with chemical groups including terpenes, hydrocarbons, alcohols, acids, esters and phenols, Farhang *et al.*,²² recorded 70 compounds belonged to six main which were identified in *Gundelia tournefortii*. Our results not agree with him that the major components were palmitic acid (12.48%) and then lauric acid (10.59%), which may be occurred thus different the region, on the other hand, many researchers found two important factors, genetic and environmental factors, have the major effect on the genesis, formation, presence and absence of available constituents in the mentioned plant.

Because the high oil content of *Gundelia* seed (22.8%), it is a potent source for extraction of edible oil. Ragasa *et al.*³ noticed that the fatty acid composition of this oil was similar to soybean and sunflower oils, while several of researchers found *G. tournefortii* a rich source of volatile oils, minerals and vitamins A, B and C, can be a good source of protein^{1,24} and Ng, 2015 In addition, *G. tournefortii* had high potential for accumulating arsenic, perhaps very effective for removing contamination from soils Mallavadhani *et al.*⁴

Table 1 Compounds identified in the essential oil of *Gundelia tournefortii* L. seeds using gas chromatography mass spectrometry (GC-MS)

Peak	Component	Area %	Area	R.Time	M.F.
1	Octane, 3,5-dimethyl	1.93	2219210	8.073	C ₁₀ H ₂₂
2	Dodecane	0.89	1020556	11.989	C ₁₂ H ₂₆
3	Palmitic acid, methyl ester or (Hexadecanoic acid, methyl ester or Methyl palmitate)	13.42	15427572	21.558	C ₁₇ H ₃₄ O ₂
4	Linoleic acid methyl ester;	43.98	50556669	23.131	C ₁₉ H ₃₄ O ₂
5	Oleic acid, methyl ester or (9-Octadecenoic acid (Z), methyl ester Emery oleic acid ester)	28.29	32520105	23.189	C ₁₉ H ₃₆ O ₂
6	8-Octadecanoic acid, methyl ester	6.89	7922867	23.367	C ₁₉ H ₃₈ O ₂
7	Tridecanedial	1.47	1685526	24.461	C ₁₃ H ₂₄ O ₂
8	Oxiraneoctanoic acid, 3-octyl-, methyl ester, cis -	1.13	1300995	24.576	C ₁₈ H ₃₄ O ₃
9	Methyl 18-methylnonadecanoate	1.21	1385226	24.798	C ₁₂ H ₄₂ O ₂
10	1,2- Benzenedicarboxylic acid, diisooctyl ester	0.79	912976	26.051	C ₂₄ H ₃₈ O ₄

Conclusion

Results from this study have shown that the fatty acid contains compounds with proven pharmacological effects. GC-MS analysis revealed that 10 different chemical components were identified in the *G. tournefortii*. The high amounts of Linoleic acid methyl ester (43.98%). Type of GC-MS analysis is the first step towards understanding the nature of active principles in this medicinal plant and will be helpful for further detailed study as well as gives a clear picture about the pharmaceutical value of that plant and their diversity and detailed photochemistry may add new knowledge to the information in the traditional medical systems.^{26,27}

Acknowledgements

None.

Conflict of interest

The author declares no conflict of interest.

References

- Ebrahimi A, Sani AM. Application of *Gundelia tournefortii* L. in yogurt. *J Appl Environ Biol Sci*. 2015;4(12S):266–272.
- Coruh N, Sagdicoglu Celep AG, Ozgokce F, et al. Antioxidant capacities of *Gundelia tournefortii* L. extracts and inhibition on glutathione-S-transferase activity. *Food Chemistry*. 2007;100:1249–1253.
- Ragasa CY, Reyes MN, Carmen M, et al. Sterols and triterpenes from *Gundelia tournefortii* L. var *Armata* Der *Pharma Chemica*. 2016;8(20):240–243.
- Matthaus B, Özcan MM. Chemical evaluation of flower bud and oils of tumbleweed (*Gundelia tournefortii* L.) as a new potential nutrition sources. *J Food Biochem*. 2011;35:1257–1266.
- Rechinger KH. *Tribus Arctotideae* Cass. In: Flora Iranica, et al. editors. Akademische Druck Austria; 1989. p. 107–109.
- Kupicha FK. *Gundelia* In: *Flora of Turkey and the East Aegean Islands*. Davis PH, et al. editors. Edinburgh: Edinburgh University Press; 1984;(5):325–326.
- Avetisyan VE. *Gundeliaeae* In Flora Armenii, et al. editors. *9Koeltz Scientific Books*. Havlickuv Brod; 1995. p. 212–216.
- Vitek E, Jarvis C. The typification of *Gundelia tournefortii* L. (Compositae). *Ann Naturhist Mus Wien*. 2007;108B:267–272.
- Samani MA, Rafeian-Kopaei M, Gundelia NA. A systematic review of medicinal and molecular perspective. *Pakistan Journal of Biological Sciences*. 2013;16(21):1238–1247.
- Erciyes AT, Karaosmanoglu F, Civelekoglu H. Fruit oils of four plant species of Turkish origin. *Journal of American Oil Chemists Society*. 1989;66(10):1459–1464.
- Aburjai T, Darwish M, Al-Khalil S, et al. Screening of antibiotic resistance inhibitors from local plant materials against two different strains of *Pseudomonas aeruginosa*. *J Ethnopharmacol*. 2001;76(1):39–44.
- Halabi S, Battah AA, Aburjai T, et al. Phytochemical and antiplatelet investigation of *Gundelia tournefortii*. *Pharmaceutical Biology*. 2005;4:496–500.
- Karabulut A, Ozkan CO, Kamalak A, et al. Comparison of the nutritive value of a native Turkish forage, Jumbleweed hay (*Gundelia tournefortii* L.) wheat straw and alfalfa hay using in situ and in vitro measurements with sheep. *Arch Latinoam Prod Anim*. 2006;14:78–83.
- Darwish RM, Aburjai TA. Effect of ethnomedicinal plants used in folklore medicine in Jordan as antibiotic resistant inhibitors on *Escherichia coli*. *BMC Complement Altern Med*. 2010;10(10):9–10.
- Haghi G, Hatami A, Arshi R. Distribution of caffeic acid derivatives in *Gundelia tournefortii* L. *Food Chemistry*. 2011;124:1029–1035.
- Namama SH, Dalia AA, Hamid GH. Characteristics of fatty acid content in *Gundelia* L. *Oil extract Iraqi Natural Journal of Chemistry*. 2012;45:144–148.
- Fathalivand A, Sarghein HS, Jamei R. Biochemical study of some populations of *Gundelia tournefortii* L. in West Azarbaijan. *Iranian Journal of Plant Physiology*. 2012;2(3).
- Tabibian M, Nasri S, Kerishchi P, et al. The Effect of *Gundelia Tournefortii* Hydro-Alcoholic extract on sperm motility and testosterone serum concentration in mice. *Zahedan J Res Med Sci*. 2013.
- Jamshidzadeh A, Fereidoni F, Salehi Z, et al. Hepatoprotective activity of *Gundelia tourenfortii* L. *Journal of ethnopharmacology*. 2005;101:233–237.
- Oryan S, Nasri S, Amin GR, Kazemi-Mohammady SMM, et al. Anti nociceptive and anti-inflammatory effects of aerial parts of *Gundelia tournefortii* L. on NMRI male mice. *J Shahrekord Univ Med Sci*. 2011;12:8–15.
- Mosaddegh MF, Naghibi MF, Moazzeni H, et al. Ethnobotanical survey of herbal remedies traditionally used in kohghiluyeh va boyer ahmad province of iran. *J Ethnopharmacol*. 2012;141(1):80–95.
- Farhang HR, Vahabi MR, Allafchian AR. Chemical compositions of the essential oil of *Gundelia tournefortii* L. (Asteraceae) from central Zagros, Iran. *Journal of Herbal Drugs*. 2016;6(4):227–233.
- Ertug F. An ethnobotanical study in Central Anatolia (Turkey). *Economic Botany*. 2000;54:155–182.
- Jamshidzadeh A, Fereidoona F, Niknahad H, et al. Hepatoprotective activity of *Gundelia tourenfortii*. *Ethnopharmacol*. 2005;101:233–237.
- Khanzadeh F, Khodaparast MH, Red AH, et al. Physiochemical properties of *Gundelia tournefortii* L. Seed oil. *J Agr Sci Tech*. 2012;14:1535–1542.
- Abdul DA, Hamd NS, Hassan HG. Characteristics of Fatty acids content in *Gundelia* L. oil extract. *Iraqi National Journal of Chemistry*. 2005;45:144–148.
- Banu HR, Nagarajan N. GC-MS determination of bioactive components of *Wedelia chinensis* (Osbeck) Merrill. *J Chem Pharm Res*. 2013;5(4):279–285.